Here are the proofs of your article.

- You can submit your corrections **online**, via **e-mail** or by **fax**.
- For **online** submission please insert your corrections in the online correction form. Always indicate the line number to which the correction refers.
- You can also insert your corrections in the proof PDF and email the annotated PDF.
- For fax submission, please ensure that your corrections are clearly legible. Use a fine black pen and write the correction in the margin, not too close to the edge of the page.
- Remember to note the **journal title**, **article number**, and **your name** when sending your response via e-mail or fax.
- Check the metadata sheet to make sure that the header information, especially author names and the corresponding affiliations are correctly shown.
- Check the questions that may have arisen during copy editing and insert your answers/ corrections.
- Check that the text is complete and that all figures, tables and their legends are included. Also check the accuracy of special characters, equations, and electronic supplementary material if applicable. If necessary refer to the *Edited manuscript*.
- The publication of inaccurate data such as dosages and units can have serious consequences. Please take particular care that all such details are correct.
- Please do not make changes that involve only matters of style. We have generally introduced forms that follow the journal's style.Substantial changes in content, e.g., new results, corrected values, title and authorship are not allowed without the approval of the responsible editor. In such a case, please contact the Editorial Office and return his/her consent together with the proof.
- If we do not receive your corrections within 48 hours, we will send you a reminder.
- Your article will be published Online First approximately one week after receipt of your corrected proofs. This is the official first publication citable with the DOI. Further changes are, therefore, not possible.
- The **printed version** will follow in a forthcoming issue.

Please note

After online publication, subscribers (personal/institutional) to this journal will have access to the complete article via the DOI using the URL: http://dx.doi.org/[DOI].

If you would like to know when your article has been published online, take advantage of our free alert service. For registration and further information go to: http://www.link.springer.com.

Due to the electronic nature of the procedure, the manuscript and the original figures will only be returned to you on special request. When you return your corrections, please inform us if you would like to have these documents returned.

Metadata of the article that will be visualized in OnlineFirst

ArticleTitle	Pollen allergy and healt	h behavior: patients trivializing their disease
Article Sub-Title		
Article CopyRight	Springer Nature B.V. (This will be the copyri	ght line in the final PDF)
Journal Name	Aerobiologia	
Corresponding Author	Family Name	Damialis
	Particle	
	Given Name	Athanasios
	Suffix	
	Division	Chair and Institute of Environmental Medicine, UNIKA-T, Research Cente for Environmental Health
	Organization	Technical University of Munich and Helmholtz Zentrum München
	Address	Augsburg, Germany
	Phone	+49 (0)821 - 598 6414
	Fax	
	Email	thanos.damialis@tum.de
	URL	
	ORCID	http://orcid.org/0000-0003-2917-5667
Author	Family Name	Muzalyova
	Particle	
	Given Name	Anna
	Suffix	
	Division	Chair of Health Care Operations/Health Information Management, UNIKA T
	Organization	University of Augsburg
	Address	Universitätsstraße 16, 86159, Augsburg, Germany
	Phone	
	Fax	
	Email	anna.muzalyova@unikat.uni-augsburg.de
	URL	
	ORCID	
Author	Family Name	Brunner
	Particle	
	Given Name	Jens O.
	Suffix	
	Division	Chair of Health Care Operations/Health Information Management, UNIKA T
	Organization	University of Augsburg
	Address	Universitätsstraße 16, 86159, Augsburg, Germany
	Phone	
	Fax	

	Email	jens.brunner@unikat.uni-augsburg.de
	URL	
	ORCID	
Author	Family Name	Traidl-Hoffmann
	Particle	
	Given Name	Claudia
	Suffix	
	Division	Chair and Institute of Environmental Medicine, UNIKA-T, Research Center for Environmental Health
	Organization	Technical University of Munich and Helmholtz Zentrum München
	Address	Augsburg, Germany
	Division	
	Organization	CK CARE Christine Kühne Center for Allergy Research and Education
	Address	Davos, Switzerland
	Division	Outpatient Clinic for Environmental Medicine
	Organization	Klinikum Augsburg
	Address	Augsburg, Germany
	Phone	
	Fax	
	Email	claudia.traidl-hoffmann@tum.de
	URL	
	ORCID	
	Received	13 July 2018
Schedule	Revised	•
	Accepted	9 January 2019
Abstract	life. The aim of this stude options via questionnair This cross-sectional surtotal of 679 Allergics partheir symptom severity 6.8 weeks during pollen allergy and 17.4% had rimpact on social life, evallergy without medical quarters reported self-m sought significantly moabout allergy increased as well as symptom sevenot considering allergy immunotherapy. This su	in prevalence worldwide, with socioeconomic impacts and effects on quality of dy was to explore the health behavior and the utilization of different treatment res and to investigate for relationships of the above with socioeconomic factors. We was carried out among pollen allergic subjects in 2016, using questionnaires. A participated in the study (61.2% females). Their average age was 26.8 ± 8.8 years. Was 6.1 ± 1.9 , measured on a 10-step scale and symptoms lasted for 9.0 ± 1.0 season. Of all allergics, 9.1% were not aware of the causative agent of their never undergone allergy testing. Symptoms, especially in females, had strong eryday routines and sleep quality. Almost half of the participants treated their supervision, while only 32.3% sought medical support. Nevertheless, three management of their allergies with oral antihistamines. Compared to males, females are medical support, medications and allergen avoidance strategies. Knowledge the likelihood of treatment under supervision of a medical expert than no treatment erity and interaction between female gender and symptom severity. The attitude of as a serious disease significantly reduced the likelihood of undergoing specific arvey not only highlights the negative impact of pollen allergies on everyday life of llergies are often neglected and untreated because of their trivialization by allergic
	subjects themselves.	
Keywords (separated by '-')	Allergy impairment - A	llergy management - Allergy treatment - Health behavior - Pollen allergy
Footnote Information		

26

27

28

29

30

31

32

33 34

35

36

37

38

39

40

ORIGINAL PAPER

Pollen allergy and health behavior: patients trivializing their

disease

1

- Anna Muzalyova · Jens O. Brunner · Claudia Traidl-Hoffmann ·
- Athanasios Damialis (1)
- Received: 13 July 2018/Accepted: 9 January 2019
- 7 © Springer Nature B.V. 2019
- 8 Abstract Allergies are increasing in prevalence
- 9 worldwide, with socioeconomic impacts and effects
- 10 on quality of life. The aim of this study was to explore
- 11 the health behavior and the utilization of different
- 12 treatment options via questionnaires and to investigate
- 13 for relationships of the above with socioeconomic
- 14
- factors. This cross-sectional survey was carried out 15
- among pollen allergic subjects in 2016, using ques-
- 16 tionnaires. A total of 679 Allergics participated in the
- 17 study (61.2% females). Their average age was
- 18 26.8 ± 8.8 years. Their symptom severity
- 19 6.1 ± 1.9 , measured on a 10-step scale and symptoms
- 20 lasted for 9.0 ± 6.8 weeks during pollen season. Of
- 21 all allergics, 9.1% were not aware of the causative
- 22 agent of their allergy and 17.4% had never undergone
- 21 Aq1 allergy testing. Symptoms, especially in females, had
- strong impact on social life, everyday routines and

sleep quality. Almost half of the participants treated their allergy without medical supervision, while only 32.3% sought medical support. Nevertheless, three quarters reported self-management of their allergies with oral antihistamines. Compared to males, females sought significantly more medical support, medications and allergen avoidance strategies. Knowledge about allergy increased the likelihood of treatment under supervision of a medical expert than no treatment, as well as symptom severity and interaction between female gender and symptom severity. The attitude of not considering allergy as a serious disease significantly reduced the likelihood of undergoing specific immunotherapy. This survey not only highlights the negative impact of pollen allergies on everyday life of allergics, but also that allergies are

- A1 A. Muzalyova · J. O. Brunner
- A2 Chair of Health Care Operations/Health Information
- A3 Management, UNIKA-T, University of Augsburg,
- A4 Universitätsstraße 16, 86159 Augsburg, Germany
- e-mail: anna.muzalyova@unikat.uni-augsburg.de
- A6 J. O. Brunner
- e-mail: jens.brunner@unikat.uni-augsburg.de
- A8 C. Traidl-Hoffmann · A. Damialis (⋈)
- A9 Chair and Institute of Environmental Medicine, UNIKA-
- A10 T, Research Center for Environmental Health, Technical
- A11 University of Munich and Helmholtz Zentrum München.
- A12 Augsburg, Germany
- A13 e-mail: claudia.traidl-hoffmann@tum.de

- A14 A. Damialis
- A15 e-mail: thanos.damialis@tum.de
- A16 C. Traidl-Hoffmann
- A17 CK CARE Christine Kühne Center for Allergy Research
- A18 and Education, Davos, Switzerland
- A19 C. Traidl-Hoffmann
- A20 Outpatient Clinic for Environmental Medicine, Klinikum
- A21 Augsburg, Augsburg, Germany





86

87

88

89

90

91

92

93

94

95

96

97

98

99

100

101

102

103

104

105

106

107

108

109

110

111

112

113

114

115

116

117

118

119

120

121

122

123

124

125

126

127

128

129

130

131

132

133

46

47

48

49

50

51

52

53

54

55

56

57

58

59

60

61

62

63

64

65

66

67

68

69

70

71

72

73

74

75

76

77

78

79

80

81

82

83

84

- 41 often neglected and untreated because of their trivi-
- 42 alization by allergic subjects themselves.
- 43 **Keywords** Allergy impairment · Allergy
- 44 management · Allergy treatment · Health behavior ·
- 45 Pollen allergy

1 Background

Allergic diseases such as allergic rhinitis (AR) and allergic asthma have been increasing in industrialized countries over the last decades (Ring et al. 2012; Traidl-Hoffmann 2017). The current prevalence rates of allergic rhinitis stagnate on a high level ranging from 15 to 25% worldwide (Passali et al. 2018).


Allergy can reduce health-related quality of life because of the profound physical and psychosocial complications and for sure because of the allergy itself. Many studies have shown that allergic symptoms impair the usual performance of daily activities, quality of sleep, work productivity (Blaiss et al. 2018; Jernelöv et al. 2013; Meltzer 2016; Muñoz-Cano et al. 2018; Schoenwetter et al. 2004; Vuurman et al. 2014) and also have an impact on psychological well-being and perceived quality of life (Devillier et al. 2016b; Haanpää et al. 2018; Leynaert et al. 2000; Meltzer 2001). Furthermore, allergies are associated with embarrassment by allergic symptoms and being troubled by frustration and missing work or class time, the so-called absenteeism (Goetzel et al. 2004). Allergy affects the ability to learn, mainly as the result of frequent sleep disturbances, which, in turn, are responsible for daytime sleepiness, fatigue, headache or cognitive impairment (Jáuregui et al. 2009). But also the accompanying allergy manifestations, like allergic conjunctivitis, can lower the performance of daily activities and reduce workplace productivity, because of pruritic or watery eyes and consequently blurred sight (Klossek et al. 2012). Also, atopic dermatitis and associated skin itching have a substantial impact on sleep quality of concerned people, causing sleep deprivation and consequent daily tiredness and mood changes (Simpson et al. 2016). Because atopic dermatitis starts even as a childhood disease, parents might just as well negatively affected (Carroll et al. 2005). Finally, asthma episodes, being the most severe manifestation of atopic disorders, are

accompanied by airway obstruction and hinder asthmatics in everyday activities at school and work, and worsen their social life. An asthma attack may cause an urgent need for the allergic person to be immediately treated, even hospitalized (Asher and Pearce 2014).

Apart from direct health effects, allergic disorders and asthma are considered responsible for high socioeconomic impacts due to presenteeism and absenteeism. Presenteeism is defined as the loss of productivity because of the presence of symptoms of a disease (Blaiss 2007). Vandenplas et al. (2018) reviewed the productivity burden of allergic rhinitis and found a substantial effect of this chronic condition on absenteeism and presenteeism. The overall economic impact of allergies accounted for 35.9% of impaired at-work productivity and 3.6% missed work time (Vandenplas et al. 2018). Allergies are the second most frequent contributor to the total costs of healthrelated absenteeism and presenteeism in Germany (Badura et al. 2010). The rate of absenteeism among employed allergic subjects in Germany accounts to 3 days per year. The rate of productivity loss due to presenteeism ranges between 10 and 20% (Zuberbier et al. 2014). Moreover, the majority of economic burden of pollen allergies is to a larger extent due to high levels of absenteeism and presenteeism in pollen allergic subjects, rather than treatment cost itself (Linneberg et al. 2016).

Proper and timely treatment of allergy can lead to relief of symptoms and consequently minimizes the negative socioeconomic burden of the disease. Allergy is a chronic disease, hence requiring a long-time therapy. There are three main possibilities for treatment of allergic disorders: allergen avoidance, symptomatic pharmacotherapy and specific immunotherapy (May and Dolen 2017). Allergen avoidance may significantly reduce the severity of symptoms, but it is seldom sufficient alone for controlling allergic symptoms, as it is very difficult to completely avoid allergen exposure. Oral antihistamines remain the most effective method against the major symptoms of allergy. However, they are not consistently effective against all kinds of symptoms. So, additional use of topical medication might still be needed. Furthermore, all available drugs offer only temporary relief and, hence, specific immunotherapy is the only curative treatment for allergic disorders with relevant socioeconomic implication (Meadows et al. 2013).





135

136

137

138

139

140

141

142

143

144

145

146

147

148

149

150

151

152153

154

155

156

157

158

159

160

161

162

163

164

165

166

167

168

169

170

171

172

173

174

175

176

177

178

179

Many people with pollen allergy do not manage their disease under medical supervision, but only by use of over-the-counter antihistamines, which are selected based on the patient's own perception of medication effectiveness (Tan et al. 2017). Due to this fact, many AR treatments are taken only occasionally and when seeking immediate relief of more severe symptoms, although regular intake is normally recommended in such cases. Non-adherence to AR medical treatment has not been thoroughly investigated, probably as a result of AR trivialization, compared to other allergic diseases (Bender 2015). Effective allergy management largely depends on the selection of and adherence to the most appropriate treatment and consequently on the health behavior of the allergic patient. To elucidate this, the aim of this study was to analyze and evaluate the health-related behavior of allergic subjects, including awareness and utilization of different treatment options as well as adherence to chosen treatment methods. To achieve this, potential behavioral patterns were examined for relationships with demographic factors, allergy characteristics and adopted attitudes toward the patient's own disease. Such patterns in allergy treatment behavior and adherence to management methods can contribute, in the longer-term, to the development of operational health information services and most efficient health care delivery.

2 Materials and methods

This cross-sectional, explorative survey was conducted between June 02 and July 12, 2016. We defined our target group to be pollen allergic subjects. The inclusion criteria were defined as follows: the participants had to have exhibited allergic reactions during the year of the study or the year before and not being additionally sensitized against dust mites. All previous information was self-reported. The study participants not fulfilling the inclusion criteria were excluded from the data analysis. Questionnaires were disseminated by an online survey tool among all test persons, recruited in the course of a first, preliminary, study, conducted in October 2015, aiming to evaluate the benefit of the application-based pollen information. In addition, we invited all matriculated students of the University of Augsburg, along with the university's personnel, scientific or not. We received 698 filled out questionnaires. Of them, 19 were excluded since they did not fulfill the inclusion criteria. Consequently, 679 datasets were included in the data analysis.

180

181

182

183

184

185

186

187

188

189

190

191

192

193

194

195

196

197

198

199

200

201

202

203

204

205

206

207

208

209

210

211

212

213

214

215

216

217

218

219

220

221

222

223


224

225

226

227

The questionnaire was designed aiming to collect information on the health behavior of allergic persons, and, in this respect, it was divided into seven thematic areas. In the first part, demographic data like gender and age and the highest acquired educational degree were requested. Items of the next sector inquired general information about the perception of the allergy and its occurrence, like agents causing allergic reaction, severity of symptoms (10-step scale) and their persistence within the pollen season and also the duration of the allergic disease in general. Note that for polysensitized participants we asked to indicate only the strongest allergy. In the third part, participants were asked to provide information on several allergen avoidance strategies that they are aware of and that they use during the pollen season. One of the core parts of the questionnaire represented the items investigating the treatment and management of the allergic disease by asking for medical assistance, as seeking medical support for new prescription, medication or advice, or conducting specific immunotherapy. In the fifth part of the questionnaire, we collected the information about the use of pollen information services and also the study participants were asked to evaluate their state of knowledge about allergy on a 10-step scale. In the sixth part, the respondents were asked to recall how affected they had been by their allergic symptoms and which kinds of limitations they had experienced while being symptomatic. To quantify this, they were called to estimate their impairment on a 4-step scale (1 = never, 2 = seldom, 3 = sometimes, 4 = often). Moreover, they were asked to approximate the loss of productivity by recording the estimated performance on days with and without the presence of allergic symptoms. The difference between those two instances was evaluated. The seventh part was developed in order to gather information on personal attitude toward allergy and consisted of 12 5-step-scaled items (1 = totally disagree, 2 = rather disagree, 3 = neutral, 4 = rather agree,5 = totally agree). This category includes such attitudes like considering the own allergy as a chronic and serious disease or a challenge someone wants to master, or, on the other hand, attitudes of the allergic



subjects as if they were not allergic or as if they had the allergy well under control.

3 Data analysis

All included questionnaires (n = 679) were analyzed using SPSS 24 (Statistical Package for the Social Sciences; SPSS Inc., Chicago, IL, USA). Data were statistically described in terms of mean or median and standard deviation (SD) for interval-scaled and ordinal-scaled values and frequencies (number of cases as absolute numbers or percentages) when appropriate, for nominal scaled values. Correlation analysis between two and more variables was performed by applying Spearman's rho and Kendall's tau coefficients, depending on the scale of measurement and due to the missing normal distribution of the data. Comparison of the mean values between two unpaired groups was done using Mann-Whitney U test and Wilcoxon test for paired samples. Comparison between more than two groups was conducted by Kruskal-Wallis test. For comparing categorical data, Chi-square (γ^2) test was performed. (Multinomial) logistic regression was applied to investigate the relationship between categorically scaled dependent variables and relevant independent variables. Eighteen independent variables were included in the primary model considering main effects as well as all 2-way interactions. Backward elimination was used for variable selection. Statistical significance was considered at the 0.95 level (p < 0.05). As the present survey was explorative in nature and presupposed testing many hypotheses, we had to correct our results by multiple testing in order to check for false positives. Hence, all p values were adjusted using the Benjamini-Yekutieli step-up procedure.

4 Results

4.1 Participants' characteristics

Females constituted 61.2% (n = 414) of the total number of the participants. The mean age of the participants was 26.8 ± 8.8 years. In addition, the majority of 96.2% (n = 650) reached university level of education. The allergic participants exhibited symptoms for 12.7 ± 9.3 years on average, and the

symptom severity was 6.1 ± 1.9 , based on a 10-step scale. Allergic symptoms on average commenced at the age of 14.2 ± 7.5 . Within the pollen season, participants showed allergic symptoms for approximately 9.0 ± 6.8 weeks.

The allergologically relevant pollen types were grasses, followed by birch and hazel, with a contribution to the total of 78.3% (n = 529), 51.8% (n = 350) and 37.6% (n = 254), respectively. Approximately 20.0% (n = 132) of the participants were allergic against only one pollen type, and 22.6% (n = 153) against two pollen types. A relatively high proportion of allergic subjects (9.1% of the total) did not know their causative agent and 17.4% (n = 122) of the sample had never undergone allergy testing. The part of the cohort not aware of what pollen type they were allergic to, usually had not acquired confirmed allergy diagnosis [χ^2 (1) = 142.2, p < 0.01]. All previous information was self-reported by participants.

Table 1 displays the correlation coefficients of four allergy characteristics and shows that nearly all inquired allergy features were related to each other. The strongest correlations were observed between either symptom severity and symptom duration, or symptom severity and multiple responses to different pollen types.

Regarding gender-specific differences in allergy characteristics (Table 2), women exhibited significantly higher values in cross-reactive responses and duration of symptoms. However, perceived symptom severity and years of disease did not significantly differ between genders $[U\ (412,\ 256)=48,246,\ p=0.09]$. For further data analysis, we assumed that symptoms were of the same severity in both males and females.

4.2 Avoidance strategies

In general, participants were sufficiently informed concerning possible avoidance strategies, like "keep windows closed," "do not stay outside for long time" and "shower daily before sleep". On average, they were aware of 6.7 ± 2.1 of the 10 mentioned strategies. Nevertheless, they used only half of them to avoid allergen exposure (3.4 ± 2.0) , which makes a significant difference in comparison with the known strategies (Wilcoxon, Z = 21.48, p < 0.01).

Analysis of dependencies between known and used strategies and allergy characteristics (Table 3) showed




Table 1 Spearman-correlation matrix of four allergy characteristics

	(1)	(2)	(3)	(4)
(1) Responses to multiple pollen types	1			
(2) Symptom severity	0.37**	1		
(3) Years of disease	0.26**	0.09	1	
(4) Duration of symptoms	0.23*	0.41**	0.06	1

^{*}Significance level p < 0.05, **significance level p < 0.01

Table 2 Self-reported allergy characteristics by gender

	Males		Females		p value	
	Mean ± SD	Median	Mean ± SD	Median		
Responses to multiple pollen types	2.3 ± 1.9	2.0	2.7 ± 2.0	2.0	p < 0.01	
Symptom severity	5.9 ± 1.8	6.0	6.2 ± 1.9	6.0	p = 0.09 (n.s.)	
(10-step scale)						
Disease duration	13.6 ± 0.4	11.5	12.2 ± 0.5	10.0	$p = 0.02 \text{ (n.s.)}^{\dagger}$	
(in years)						
Duration of symptoms	7.7 ± 5.4	6.0	9.8 ± 7.5	8.0	p < 0.01	
(in weeks within the pollen season)		()				

n.s. Not significant, † not significant due to multiple testing

Table 3 Spearman correlations between allergy characteristics and avoidance strategies

	Responses to multiple pollen types	Symptom severity	Years of disease	Duration of symptoms
Strategies known to the respondent	0.25**	0.12*	0.20**	0.14**
Strategies used by the respondent	0.25**	0.26**	0.12*	0.15**

^{*}Significance level p < 0.05, **significance level p < 0.01

that used avoidance strategies correlated stronger with the severity of symptoms, whereas the known strategies correlated more with the years of disease. Furthermore, female subjects followed approximately 3.6 ± 2.0 avoidance strategies and men fewer, 3.0 ± 1.9 , which highlights a significant difference between genders [U(414, 254) = 43,317.5, p < 0.01].

4.3 Allergy treatment

324

325

326

327

Almost half of the participants suffering from hay fever (n = 318) treated themselves without medical supervision and 20.7% (n = 140) did not treat their

allergy at all (Fig. 1). Only one-third (n = 218) was treated by a medical doctor. Compared to women, men were less treated by a doctor [χ^2 (1) = 11.79, p < 0.01].

The main reasons for those respondents treating their pollen allergy without any medical supervision were low severity of occurring symptoms (42.8%), low treatment expectations (16.0%) and lack of time (15.6%). The cohort of not treated allergic subjects stated the same two main reasons for no treatment, namely low severity of symptoms and low treatment expectations with a frequency of 44.2% and 15.6%, respectively. Additional causes of non-treatment were

328

329

330

331

332

333

334

335

336

337

338

339



372

373

374

375

376

377

378

379

380

381

382

383

384

385

386

387

388

389

390

391

392

393

394

395

396

397

398 399

341

342

343

344

345

346

347

348

349

350

351

352

353

354

355

356

357

358

359

360

361

362

363

364

365

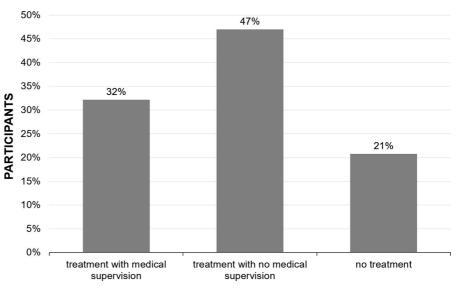
366

367 368

369

370

Fig. 1 Self-reported pollen allergy treatment type



TREATMENT TYPE

lack of information on the therapy possibilities (13.9%) and lack of curative therapy methods (13.4%).

Despite the low rate of respondents treated by a doctor, still three quarters of the total number of respondents (n = 503) were taking medication against allergic symptoms. The frequency and distribution of different medications among hay fever sufferers are shown in Fig. 2. About 90.0% (n = 442) of participants treated their pollen allergy with oral antihistamines, whereas throat spray seemed to be the least popular and was used only in 9.0% (n = 39) of cases. The frequency of anti-allergic medication use varied from every day to maximal 3 days per week. The majority of the participants that did not take medication regularly preferred to take it only on demand. The amount of different medicines used by allergic subjects on average accounted to 2.1 \pm 0.9, with women using on average more medication than men [U(175,323) = 19,968, p < 0.01]. Among the participants that treated their allergy under medical supervision, 86.7% (n = 189) were taking anti-allergic medication, with almost half of them (n = 89) taking it daily. A similar percentage (88.7%, n = 282) of pollen allergic patients that treated their disease without medical supervision were anyway receiving this kind of medication, with only one-third of them (n = 91)taking it daily. Regarding the third category of allergic individuals in our survey, those claiming not treating their allergy at all, about one-fifth (n = 32) still

responded that they were taking medication against allergic symptoms.

The oral antihistamines were taken on average for 8.5 ± 7.4 weeks within the pollen season, which almost matches the mean persistence of allergic symptoms in hay fever sufferers. Specific immunotherapy was received by only 35.0% (n = 237) of the participants. Allergic subjects that perceived their symptoms as more severe were more likely to undergo specific immunotherapy [U (232, 442) = 38,145, p < 0.01]. Of those following immunotherapy, 53.4% (n = 124) reported reduction of their symptoms and a positive overall effect on their well-being. Nonetheless, 40.6% of the respondents (n = 94) did not notice any difference and 6.0% (n = 14) claimed that their symptoms even worsened.

A relatively big group of 43.5% (n=294) of the hay fever sufferers in the survey reported that they did not usually seek medical attention during the pollen season. Another 33.7% (n=228) attended the doctor when only being symptomatic, but this was rarely. The most common reasons for visiting a medical doctor were the prescription of new medication (26.1%), seeking for alternative treatment methods (26.7%) and general advice for hay fever management (26.5%). Females were more likely to decide to be supervised by a medical expert and consequently visited a doctor more often than males [U (254, 414) = 42,922, p < 0.01].

Springer



401

402

403

404

405

406

407

408

409

410

411 412

413

414

415

416

417

418

419

420

421

422

423

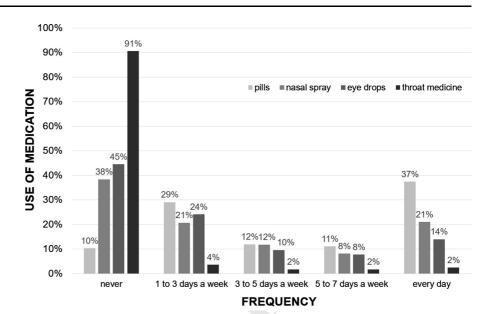
424

425

426

427

Fig. 2 Frequency of the utilization of different kinds of anti-allergic medication



4.4 Awareness and perception of allergy

Overall awareness of hay fever general knowledge was 5.9 ± 2.0 on a 10-step scale and correlates with known strategies of allergy avoidance (r = 0.39, p < 0.01). At the same time, 66.7% (n = 451) of respondents stated that they were looking for additional information about hay fever. A comparably big proportion of respondents (n = 470) indicates that they were seeking advices on pollen allergy and its management and 59.3% (n = 401) of respondents tended to exchange their knowledge regarding hay fever with other persons concerned.

About 70.0% (n = 471) of the survey participants did not make use of any pollen information services. The biggest part of those, namely 40.5% (n = 243), claimed not to be interested in this kind of services because they perceived their allergy symptoms as tolerable whatsoever. Another 32.5% (n = 195)reported not to know how to use pollen forecasting for their own benefit. The rest and smallest proportion, either was not aware of such an information service or considered the relevant pollen season predictions as not reliable, with 15.0% (n = 90) and 12.0% (n = 72), respectively. Among those who regularly used pollen information services (30.0%, n = 205), almost half (52.0%, n = 160) needed this information about future airborne pollen concentrations so as to prepare mentally for the next day. The rest used this information to adjust their medication (26.6%, n = 82) or to plan their daily activities (21.4%, n = 66).

Frequencies of adopted attitudes of survey participants toward pollen allergy are presented in Fig. 3. The majority of the survey respondents seemed to have accepted their allergies as part of their life, having learnt to live with them or believing that they manage their disease satisfactorily. On the other hand, a relatively high proportion (about one-third) tended to trivialize their condition by stating that allergy is not a serious disease or even did not acknowledge that allergy is a chronic disease. AQ2 -39

4.5 Social life implications

The frequency of occurring social life implications while being symptomatic can be seen in Table 4. Significant differences in social life implications were observed among men and women: allergy seemed to have a more pronounced negative effect on women's social life, manifested as social life limitations [U (253, 413) = 43,113.5, p < 0.01], daily routine limitations [U (254, 411) = 42,204, p < 0.01] and as bad night sleep [U (254, 413) = 43,285, p < 0.01]. Moreover, women experienced a significantly sharper decline in work productivity than men [U (254, 414) = 41,555, p < 0.01] accounting for an average of 2.7 \pm 1.8 in females and 2.2 \pm 1.6 in males on a 10-step scale. In general, 92.3% (n = 626) of allergic participants stated that they exhibited at least

Springer

428

429

430

431

432

433

434

435

436

437

438

440

441

442

443

444

445

446

447

448

449

450

451

452

453

454



Fig. 3 Adopted attitudes toward pollen allergy (% of survey participants)

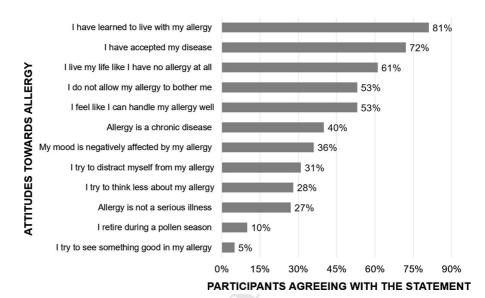


Table 4 Self-reported frequency (%) of social life implications by gender

	Never	Seldom	Sometimes	Often
Missing mee	etings with	friends		
Females	60.5	27.4	11.0	1.0
Males	70.5	21.0	7.9	0.4
Limitation in	n social life			
Females	25.9	38.0	30.5	5.6
Males	39.1	37.9	17.4	5.5
Limitation in	n daily rout	ines		
Females	8.8	28.5	44.3	18.5
Males	16.9	37.0	33.9	12.2
Sleep disturb	oance			
Females	17.7	31.2	33.4	17.1
Males	28.0	34.6	26.6	10.1

occasionally reduced productivity while being symptomatic.

There is a statistically significant relationship between all questioned implications and symptom severity, with the strongest correlation being with impairment of everyday activities (Kendall's tau, $\tau = 0.40, p < 0.01$). The mean loss of productivity while being symptomatic amounts to 2.4 ± 1.7 points on a 10-step scale, which corresponds to a significant fall of productivity because of pollen exposure (Wilcoxon, Z = -21.49, p < 0.01). Loss of productivity also significantly correlated with symptom severity (r = 0.40, p < 0.01).

4.6 Factors influencing allergy treatment

Differences between allergy management options that depend on external factors are presented in Table 5. It seems that gender alone did not significantly influence the way the allergic disease was managed, that is whether under medical supervision or without. Nonetheless, the interaction effect of gender and allergy severity affected females' decision to be supervised by a medical expert. As the symptom severity rose, females exhibited increased chance to seek medical attention by 53.0%, than to not treat their condition at all. Other factors positively influencing the preference of the treatment by a medical expert over no treatment at all were knowledge about allergy as well as severity of perceived symptoms, with knowledge exhibiting an even stronger effect than severity of the illness.

Particularly regarding specific immunotherapy, females were less keen on using it as an allergy management option (Table 6). Nonetheless, this pattern changed when their symptoms increased in severity and then they were more likely than men to treat their allergies using specific immunotherapy. Interestingly, this interaction between female gender and allergy severity increased the likelihood of undergoing the curative treatment by 39.0%. Moreover, the likelihood for using this method was higher when an allergic exhibited symptoms for more years or if they presented cross-reactive allergies. Whenever

Journal : Medium 10453 Dispatch : 12-1-2019 Pages : 15

Article No. : 9563 □ LE □ TYPESET

MS Code : AERO-D-18-00059 ௴ CP ௴ DISK

Table 5 Logistic regression of factors influencing the choice of the treatment type

	B	95% CI for odds ratio				
		Lower	Odds ratio	Upper		
Treatment by a doctor versus no treatment						
Intercept	- 4.40**					
Gender (female)	-2.00	0.02	0.15	0.82		
Knowledge about allergy	0.48**	1.40	1.61	1.84		
Symptom severity	0.20*	1.11	1.37	1.70		
[Gender (female)] × [symptom severity]	0.42*	1.13	1.53	2.06		
Treatment on their own versus no treatment						
Intercept	- 1.93**					
Gender (female)	- 0.75	0.12	0.47	1.88		
Knowledge about allergy	0.30**	1.20	1.35	1.52		
Symptom severity	0.19	1.01	1.20	1.44		
[Gender (female)] × [symptom severity]	0.20	0.96	1.23	1.57		

*Significance level p < 0.05, **significance level p < 0.01 $R^2 = 0.23$ (Cox and Snell). Model χ^2 (10) 176.60, p < 0.01

Table 6 Logistic regression of factors influencing the utilization of specific immunotherapy

*Significance level
p < 0.05, **significance
level $p < 0.01$
$R^2 = 0.19$ (Cox and Snell).
Model χ^2 (10) 134.28,
p < 0.01

	В	95% CI 1		
		Lower	Odds ratio	Upper
Yes versus no	7			
Constant	- 2.38**			
Gender (female)	- 4.07**	0.01	0.02	0.11
Years suffering from hay fever	0.12*	1.05	1.14	1.21
Cross-reactive responses	0.23**	1.13	1.28	1.39
Hay fever is not a serious illness	- 0.42**	0.51	0.66	0.85
[Gender (females)] × [symptom severity]	0.32**	1.11	1.38	1.73

allergic subjects tended to trivialize their disease, they did not consider undergoing immunotherapy.

Moreover, allergic subjects tended to seek for medical assistance more often, either whenever they had an increased allergy burden (i.e., reduced productivity) or when they were more self-aware and knowledgeable regarding their disease (Table 7). When they seemed to trivialize their condition, they were less keen on asking for medical support and it seemed to make no difference if they tried to ignore their disease.

5 Discussion

510 The present cross-sectional, explorative study pro-511 vides relevant information on the distribution of 512 allergic characteristics among pollen allergy sufferers 513 in Augsburg including information on their health behavior and utilization of different treatment options. With the present study, it is confirmed that pollen allergies remain a serious health problem with a profound effect on the health-related quality of everyday life of allergic individuals, with negative implications in social life, everyday activities but also work productivity. Nonetheless, it was found that approximately half of the participants surprisingly and persistently preferred to treat their allergies without medical supervision and almost one-third completely dispensed with the treatment. Interestingly, though, this effect seemed to differ between genders, as males tended to trivialize their disease, to ignore their symptoms and not to seek medical advice or treatment.

When considering these survey results, it must be noted that participation in this study was on a voluntary basis and that the survey was distributed to all students and personnel of the University of Augsburg via an online tool. It is acknowledged that





556

557

558

559

560

561

562

563

564

565

566

567

568

569

570

571

572

573

574

575

576

577

533

534

535

536

537

538

539

540

541

542

543

544

545

546

547

548

549

550

551

552

553

554

Table 7 Logistic regression of factors influencing the frequency of received medical help

	B	95% CI for odds ratio		
		Lower	Odds ratio	Upper
Never versus seldom				
Intercept	- 1.60			
I try not to think about my allergy	0.33**	1.17	1.39	1.64
Knowledge about allergy	0.25**	1.16	1.29	1.42
Never versus sometimes				
Intercept	-3.19			
Knowledge about allergy	0.35**	1.26	1.42	1.60
Never versus often				
Intercept	- 1.74			
Knowledge about allergy	0.75**	1.51	2.11	2.95
Loss of productivity	0.65*	1.37	1.91	2.66
I live like I do not have hay fever	- 2.96**	0.01	0.05	0.27
My mood is negatively affected by my symptoms	- 2.15**	0.03	0.12	0.52
[I live my life like I do not have a hay fever] \times [My mood is negatively affected by my symptoms]	0.77**	1.37	2.16	3.42

^{*}Significance level p < 0.05, **significance level p < 0.01 $R^2 = 0.23$ (Cox and Snell). Model χ^2 (18) 174.96, p < 0.01

the highest proportion of the participants had a high school diploma and were relatively young, mainly comprising students. Consequently, there is a certain extent of bias in the respondents' answers in this survey, as the study population represents a convenience sample. However, given the sample size and the significance levels in most of the findings, we do not expect that this "bias" altered the results significantly whatsoever. Moreover, our study's average age group (young students) exhibits the highest prevalence of allergic sensitization compared to other age groups (Blomme et al. 2013). Furthermore, there has been evidence that patients with high level of education tend to be more adherent (Ocak et al. 2017). We preferred not to collect any information on the specific symptoms of the allergic subjects, i.e., allergic bronchial asthma, allergic rhinitis and allergic conjunctivitis, as this would complicate the definition and characterization of symptomatology. We therefore preferred to keep the questionnaires as simple as possible so as to ensure high comprehension rate by the participants.

In our study, the mean reported disease duration of collective questioned was 12.7 years, which sits below the value found by Petersen et al. (2008), namely 17.4 years. This can be partly attributed to the average younger age of our study population, as our cohort was on average aged 26.8 years, in contrast to 33.6 years of that of Petersen et al. (2008). In comparison with the survey of Lombardi et al. (2015) with 39% of nonconfirmed diagnoses, the proportion of not attested pollen allergies in the present sample is even small (17.4%) and might be attributed to the specific characteristics of the sample collected.

Symptoms of allergic disorders were found to be troublesome for the majority of allergic persons and to impair several dimensions of everyday life. Meltzer et al. (2017) reported a similar result in their survey of AR sufferers in the USA, where more than 50% of the respondents indicated impairment of daily activities and increased level of fatigue. The survey of Tanner et al. (1999) documented insights, which are even closer to that of our study: 96% of allergic subjects reporting impairment in daily activities, 93% in classroom productivity and 91% observed fall of

 $\underline{\underline{\mathscr{D}}}$ Springer

597

598

599

600

601

602

603

604

605

606

607

608

609

610

611

612

613

614

615

616

617

618

619

620

621

622

623

624

625

626

578

579

580

workplace productivity. In our study in Augsburg, a significant loss of productivity was found in 92.3% of questioned pollen allergic subjects. Allergy sufferers declared to be symptomatic for 9 weeks inside the pollen season and to experience a productivity loss of about 2.4 scores on a 10-step scale. This score would correspond to a 24% productivity reduction rate, considering a typical 8-h workday, which accounts for 1.9 lost work hours. Similar results have been reported also by Tanner et al. (1999), who documented 96% of allergic subjects declaring impairment in daily activities, 93% in classroom productivity and 91% observed fall of workplace productivity. Likewise, Lamb et al. (2006) found that employees suffering from allergic rhinitis had allergic symptoms for 52.5 days per year coming up for nearly 7.5 weeks and were unproductive for 2.3 h per typical 8-h workday, while they were symptomatic.

A unique feature of our study is that the human cohort questioned consisted mainly of students. Therefore, immediately a question is raised regarding relevant implications of reduced class/workplace productivity of this specific population group. Bensnes (2016) documented that students with allergies might suffer a temporary reduction in cognitive abilities if exposed to pollen. It was found that high-education students, even after a short-interval of allergen exposure, can have long-run implications in terms of failing exams or of poor performance in classroom. Marcotte (2015) investigated the impact of pollen exposure on achievements in schools and found a robust correlation between increased pollen concentrations and reduced ability to perform on state assessments. This impact might be attributed to reduced cognitive abilities during the high-allergy-symptom period. Likewise, Trikojat et al. (2017) reported poorer performance of allergic patients in word list-based learning and a general slowing in information processing speed while being symptomatic. Moreover, according to Devillier et al. (2016a), work/classroom impairment seems to correlate strongly with perceived health-related quality of life, which tends to be lower in allergic persons while being symptomatic.

The present study provided evidence that the female subjects were significantly more burdened by hay fever symptoms in terms of loss of productivity, limitations in both, daily routines and social life, although the perceived allergy severity does not significantly differ. In the survey of Kalpaklioglu

and Baççioglu (2008), female gender was found to be a determinant of impaired quality of life in subjects with allergic rhinitis or asthma in all measures of the health-related quality of life, except for social functioning. Also in the study of Valls-Mateus et al. (2017), female subjects suffering from nasal obstructive disorders reported statistically lower health-related quality of life compared to men. Bedolla-Barajas et al. (2017) have reported that allergic rhinitis is associated with anxiety and depression in women.

627

628

629

630

631

632

633

634

635

636

637

638

639

640

641

642

643

644

645

646

647

648

649

650

651

652

653

654

655

656

657

658

659

660

661

662

663

664

665

666

667

668

669

670

671

672

673

674

675

From the viewpoint of the health sciences, there are no straightforward reasons that can be responsible for poorer health-related quality of life in women suffering from the same illness of the same severity. Therefore, it is worth investigating other reasons, for instance personality. First of all, self-reported allergy prevalence has been found to be considerably higher in females than in males (Atzpodien and Lampert 2009; Langen et al. 2013), although it remains controversial whether this discrepancy does exist. The possible reason for this tendency could lie in the higher awareness of allergy among women, or in the fact that women generally take care their health more. The GEDA-survey in 2012 showed that the females of the same age group estimate their health to be worse than that of men, and, furthermore, revealed that significantly more women than men referred to themselves as psychologically burdened (Lange 2014). Although self-evaluation does not always correspond to an objective state of health, it determines the participation in social life. If women perceive themselves as more burdened, they might feel more limited in everyday life. Moreover, mental health, together with physical health, is crucial for individual quality of life. Some interesting insights have been provided by Axelsson et al. (2014), who managed to partly explain the gender-specific discrepancy. Among others, they investigated the relationship between personality and health-related quality of life. They have shown that neuroticism is negatively related to mental quality of life and negatively correlated with physical healthrelated quality of life. Due to descriptive results of the survey, women scored significantly higher on neuroticism than men did (Axelsson et al. 2014).

The present survey showed that a considerably large share of allergic subjects do not treat their allergy properly and prefer to self-manage their disease. The most common reason for this tendency is low symptom severity. Nearly 74% of respondents claimed to



726

727

728

729

730

731

732

733

734

735

736

737

738

739

740

741

742

743

744

745

746

747

748

749

750

751

752

753

754

755

756

757

758

759

760

761

762

763

764

765

766

767

768

676

677

678

679

688

719

720

721

722

723

724

take allergic medication to relieve their symptoms and most of them preferred oral antihistamines, as has been shown also by other scientists (Demoly et al. 2002; Lombardi et al. 2015; Schramm et al. 2003). As the biggest part of the pollen allergy sufferers was treating their disease when symptomatic with overthe-counter medication, this made likely to show relatively low treatment satisfaction, as reported before by Meltzer et al. (2017). Likewise, Horn et al. (2016) have documented that unspecific symptomatic medication actually provides no improvement in the perceived health-related quality of life in allergic patients. The utilization rate of specific immunotherapy remained as low as 35.0% of our total cohort size, a percentage similar to that of previous researches (i.e., 31.7% by Weberschock et al. 2014).

The present study has shown that adequate treatment of allergy is rare so it is important to look for the reasons responsible for this tendency. The first evident reason has been highlighted: those allergic subjects who develop only weak symptoms do not consider their illness as a serious health problem and are not willing to make necessary effort for the treatment. This insight was verified by the correlation between increased symptom severity and the consequent decision to treat allergy and to undergo specific immunotherapy. The cause for untreated or inadequately treated hay fever can lie in the lack of information about the etiology and nature of allergic diseases, as also proven by the significant relationship between increased knowledge state and increased probability of seeking medical attention and undergoing specific immunotherapy. The study population stated their level of knowledge to be relative low. In view of the survey of Marple et al. (2007), an even lower level of knowledge can be assumed. According to its results, the majority of respondents (94%) considered themselves at least somewhat knowledgeable about seasonal allergies; however, their responses about the nature of their condition and its treatment suggested otherwise (Marple et al. 2007). Besides this, the majority of the study population stated to be looking for additional information about hay fever and seeking advises about self-management of allergic diseases.

Based on these findings, one of the most important aspects in the improvement of allergy management is patient empowerment through education. Patients should be educated about their health condition,

different treatment options of their disease and the correct use of pharmacotherapy, as well as be educated to achieve allergen avoidance and prophylaxis. Adherence to the treatment is another crucial aspect of successful allergy treatment. In our cohort, an approximate 40% of all allergic patients were taking oral antihistamines on a daily basis. Those who were not taking their illness seriously and were seeking medical support, were also most likely not fully satisfied with the current treatment, especially when also considering the fact that doctors tend to rate allergy as less severe than patients do (Marple et al. 2007). Hence, the patient-doctor relationship and close communication are of crucial importance and the allergic patient's personality and gender ought to be also taken into account when planning allergy management.

6 Conclusion

The current research is an excellent paradigm of how pollen allergies may have a profound health effect on allergic individuals and clearly highlights that allergic symptomatology can be exacerbated not only by the disease per se, but also because the disease has not been taken seriously by the patient. The latter seems to be the result of multiple, interacting and complex social and environmental factors. Selection of and adherence to the most appropriate treatment and consistent consultation of medical experts are some of the typical health behavior characteristics that need to be adopted by the allergic patient so as to maximize the effectiveness of allergy management.

A holistic approach toward personalized medicine is recommended to more effectively confront pollen allergies. A prerequisite for this is to integrate factors like personality traits, psychological factors and self-perception level, which would ultimately involve proper education and empowerment of allergic individuals.

Availability of data and material The datasets used/analyzed during the current study will be available upon request.

Compliance with ethical standards

Conflict of interest The authors declare that they have no conflict of interest.

772

773

774

775

777

778

779

780

781

782

783

784

785

786

787

788

789

790

791

792

793

794

795

796

797

798

799

800

801

802

803

804

805

806

807

808

809

810

811

812

813

814

815

816

817

818

819

820

821

822

823

Human and animal rights statement All procedures performed in studies involving human participants were in accordance with the ethical standards of the institutional and/or national research committee and with the 1964 Declaration of Helsinki and its later amendments or comparable ethical 77(AQ3 standards.

Ethical approval No clinical study was conducted, or biosamples have been used in this survey. All used personal data were ensured to remain anonymized. The University of Augsburg has accepted the lack of need for such ethical approval.

References

- Asher, I., & Pearce, N. (2014). Global burden of asthma among children. The International Journal of Tuberculosis and Lung Disease: The Official Journal of the International Union Against Tuberculosis and Lung Disease. https://doi. org/10.5588/ijtld.14.0170.
- Atzpodien, K., & Lampert, T. (Eds.). (2009). 20 Jahre nach dem Fall der Mauer: Wie hat sich die Gesundheit in Deutschland entwickelt? (Beiträge zur Gesundheitsberichterstattung des Bundes). Berlin: Robert-Koch-Institute.
- Axelsson, M., Brink, E., & Lotvall, J. (2014). A personality and gender perspective on adherence and health-related quality of life in people with asthma and/or allergic rhinitis. Journal of the American Association of Nurse Practitioners. https://doi.org/10.1002/2327-6924.12069.
- Badura, B., Hehlmann, T., & Walter, U. (2010). Betriebliche Gesundheitspolitik: Der Weg zur gesunden Organisation. Berlin: Springer.
- Bedolla-Barajas, M., Morales-Romero, J., Pulido-Guillén, N. A., Robles-Figueroa, M., & Plascencia-Domínguez, B. R. (2017). Rhinitis as an associated factor for anxiety and depression amongst adults. Brazilian Journal of Otorhinolaryngology. https://doi.org/10.1016/j.bjorl.2016.05. 008.
- Bender, B. G. (2015). Motivating patient adherence to allergic rhinitis treatments. Current Allergy and Asthma Reports. https://doi.org/10.1007/s11882-014-0507-8.
- Bensnes, S. S. (2016). You sneeze, you lose: The impact of pollen exposure on cognitive performance during highstakes high school exams. Journal of Health Economics. https://doi.org/10.1016/j.jhealeco.2016.05.005.
- Blaiss, M. S. (2007). Allergic rhinoconjunctivitis: Burden of disease. Allergy and Asthma Proceedings: The Official Journal of Regional and State Allergy Societies. https://doi. org/10.2500/aap.2007.28.3013.
- Blaiss, M. S., Hammerby, E., Robinson, S., Kennedy-Martin, T., & Buchs, S. (2018). The burden of allergic rhinitis and allergic rhinoconjunctivitis on adolescents: A literature review. Annals of Allergy, Asthma & Immunology: Official Publication of the American College of Allergy, Asthma, & Immunology. https://doi.org/10.1016/j.anai.2018.03.028.
- Blomme, K., Tomassen, P., Lapeere, H., Huvenne, W., Bonny, M., Acke, F., et al. (2013). Prevalence of allergic

sensitization versus allergic rhinitis symptoms in an unselected population. International Archives of Allergy and Immunology, 1, 1. https://doi.org/10.1159/000339853.

824

825

826

827

828

829

830

831

832

833

834

835

836

837

838 839

840

841 842

843

844

845

846

847

848

849

850

851

852

853

854

855

856

857

858

859

860

861

862

863

864

865

866

867

868

869

870

871

872

873

874 875

876

877

878

879

880

881

882

883

884

- Carroll, C. L., Balkrishnan, R., Feldman, S. R., Fleischer, A. B., & Manuel, J. C. (2005). The burden of atopic dermatitis: Impact on the patient, family, and society. Pediatric Dermatology. https://doi.org/10.1111/j.1525-1470.2005. 22303.x.
- Demoly, P., Allaert, F.-A., & Lecasble, M. (2002). ERASM, a pharmacoepidemiologic survey on management of intermittent allergic rhinitis in everyday general medical practice in France. Allergy. https://doi.org/10.1034/j.1398-9995.2002.t01-1-13370.x.
- Devillier, P., Bousquet, P.-J., Grassin-Delyle, S., Salvator, H., Demoly, P., Bousquet, J., et al. (2016a). Comparison of outcome measures in allergic rhinitis in children, adolescents and adults. Pediatric Allergy and Immunology: Official Publication of the European Society of Pediatric Allergy and Immunology. https://doi.org/10.1111/pai. 12561.
- Devillier, P., Bousquet, J., Salvator, H., Naline, E., Grassin-Delyle, S., & de Beaumont, O. (2016b). In allergic rhinitis, work, classroom and activity impairments are weakly related to other outcome measures. Clinical and Experimental Allergy: Journal of the British Society for Allergy and Clinical Immunology. https://doi.org/10.1111/cea. 12801.
- Goetzel, R. Z., Long, S. R., Ozminkowski, R. J., Hawkins, K., Wang, S., & Lynch, W. (2004). Health, absence, disability, and presenteeism cost estimates of certain physical and mental health conditions affecting U.S. employers. Journal of Occupational and Environmental Medicine. https://doi. org/10.1097/01.jom.0000121151.40413.bd.
- Haanpää, L., Af Ursin, P., Nermes, M., Kaljonen, A., & Isolauri, E. (2018). Association of allergic diseases with children's life satisfaction: Population-based study in Finland. British Medical Journal Open. https://doi.org/10.1136/bmjopen-2017-019281.
- Horn, A., Zeuner, H., Wolf, H., Schnitker, J., & Wüstenberg, E. (2016). Health-related quality of life during routine treatment with the SQ-standardised grass allergy immunotherapy tablet: A non-interventional observational study. Clinical Drug Investigation. https://doi.org/10.1007/ s40261-016-0388-9.
- Jáuregui, I., Mullol, J., Dávila, I., Ferrer, M., Bartra, J., del Cuvillo, A., et al. (2009). Allergic rhinitis and school performance. Journal of Investigational Allergology and Clinical Immunology, 19(Suppl 1), 32-39.
- Jernelöv, S., Lekander, M., Almqvist, C., Axelsson, J., & Larsson, H. (2013). Development of atopic disease and disturbed sleep in childhood and adolescence-A longitudinal population-based study. Clinical and Experimental Allergy: Journal of the British Society for Allergy and Clinical Immunology, 1, 1. https://doi.org/10.1111/cea. 12087.
- Kalpaklioğlu, A. F., & Baççioğlu, A. (2008). Evaluation of quality of life: Impact of allergic rhinitis on asthma. Journal of Investigational Allergology and Clinical Immunology, 18(3), 168–173.
- Klossek, J. M., Annesi-Maesano, I., Pribil, C., & Didier, A. (2012). The burden associated with ocular symptoms in

Springer



947

948

949

950

951

952

953

954

955

956

957

958

959

960

961

962

963

964

965

966

967

968

969

970

971

972

973

974

975

976

977

978

979

980

981

982

983

984

985

986

987

988

989

990

991

992

993

994

995

996

997

998

999

1000

1001

1002

1003

1004

1005

1006

885

- Lamb, C. E., Ratner, P. H., Johnson, C. E., Ambegaonkar, A. J., Joshi, A. V., Day, D., et al. (2006). Economic impact of workplace productivity losses due to allergic rhinitis compared with select medical conditions in the United States from an employer perspective. Current Medical Research and Opinion. https://doi.org/10.1185/ 030079906X112552.
- Lange, C. (2014). Daten und Fakten: Ergebnisse der Studie "Gesundheit in Deutschland aktuell 2012" (Beiträge zur Gesundheitsberichterstattung des Bundes). Berlin: Robert-Koch-Institute.
- Langen, U., Schmitz, R., & Steppuhn, H. (2013). Häufigkeit allergischer Erkrankungen in Deutschland: Ergebnisse der Studie zur Gesundheit Erwachsener in Deutschland (DEGS1). Bundesgesundheitsblatt, Gesundheitsforschung, Gesundheitsschutz. https://doi.org/10.1007/s00103-012-1652-7.
- Leynaert, B., Neukirch, C., Liard, R., Bousquet, J., & Neukirch, F. (2000). Quality of life in allergic rhinitis and asthma. A population-based study of young adults. American Journal of Respiratory and Critical Care Medicine. https://doi.org/ 10.1164/ajrccm.162.4.9912033.
- Linneberg, A., Dam Petersen, K., Hahn-Pedersen, J., Hammerby, E., Serup-Hansen, N., & Boxall, N. (2016). Burden of allergic respiratory disease: A systematic review. Clinical and Molecular Allergy: CMA. https://doi.org/10.1186/ s12948-016-0049-9.
- Lombardi, C., Musicco, E., Rastrelli, F., Bettoncelli, G., Passalacqua, G., & Canonica, G. W. (2015). The patient with rhinitis in the pharmacy. A cross-sectional study in real life. Asthma Research and Practice. https://doi.org/10.1186/ s40733-015-0002-6.
- Marcotte, D. E. (2015). Allergy test: Seasonal allergens and performance in school. Journal of Health Economics. https://doi.org/10.1016/j.jhealeco.2015.01.002.
- Marple, B. F., Fornadley, J. A., Patel, A. A., Fineman, S. M., Fromer, L., Krouse, J. H., et al. (2007). Keys to successful management of patients with allergic rhinitis: Focus on patient confidence, compliance, and satisfaction. Otolaryngology—Head and Neck Surgery: Official Journal of American Academy of Otolaryngology-Head and Neck Surgery. https://doi.org/10.1016/j.otohns.2007.02.031.
- May, J. R., & Dolen, W. K. (2017). Management of allergic rhinitis: A review for the community pharmacist. Clinical Therapeutics. https://doi.org/10.1016/j.clinthera.2017.10.
- Meadows, A., Kaambwa, B., Novielli, N., Huissoon, A., Fry-Smith, A., Meads, C., et al. (2013). A systematic review and economic evaluation of subcutaneous and sublingual allergen immunotherapy in adults and children with seasonal allergic rhinitis. Health Technology Assessment (Winchester, England). https://doi.org/10.3310/hta17270.
- Meltzer, E. O. (2001). Quality of life in adults and children with allergic rhinitis. Journal of Allergy and Clinical Immunology. https://doi.org/10.1067/mai.2001.115566.
- Meltzer, E. O. (2016). Allergic rhinitis: Burden of illness, quality of life, comorbidities, and control. Immunology and Allergy Clinics of North America. https://doi.org/10.1016/ j.iac.2015.12.002.

- Meltzer, E. O., Farrar, J. R., & Sennett, C. (2017). Findings from an online survey assessing the burden and management of seasonal allergic rhinoconjunctivitis in US patients. The Journal of Allergy and Clinical Immunology. In Practice. https://doi.org/10.1016/j.jaip.2016.10.010.
- Muñoz-Cano, R., Ribó, P., Araujo, G., Giralt, E., Sanchez-Lopez, J., & Valero, A. (2018). Severity of allergic rhinitis impacts sleep and anxiety: Results from a large Spanish cohort. Clinical and Translational Allergy. https://doi.org/ 10.1186/s13601-018-0212-0.
- Ocak, E., Acar, B., & Kocaöz, D. (2017). Medical adherence to intranasal corticosteroids in adult patients. Brazilian Journal of Otorhinolaryngology. https://doi.org/10.1016/j. bjorl.2016.06.007.
- Passali, D., Cingi, C., Staffa, P., Passali, F., Muluk, N. B., & Bellussi, M. L. (2018). The international study of the allergic rhinitis survey: Outcomes from 4 geographical regions. Asia Pacific Allergy. https://doi.org/10.5415/ apallergy.2018.8.e7.
- Petersen, K. D., Kronborg, C., Gyrd-Hansen, D., Dahl, R., Larsen, J. N., & Løwenstein, H. (2008). Quality of life in rhinoconjunctivitis assessed with generic and diseasespecific questionnaires. Allergy. https://doi.org/10.1111/j. 1398-9995.2007.01583.x.
- Ring, J., Akdis, C., Behrendt, H., Lauener, R. P., Schäppi, G., Akdis, M., et al. (2012). Davos declaration: Allergy as a global problem. Allergy. https://doi.org/10.1111/j.1398-9995.2011.02770.x.
- Schoenwetter, W. F., Dupclay, L., Appajosyula, S., Botteman, M. F., & Pashos, C. L. (2004). Economic impact and quality-of-life burden of allergic rhinitis. Current Medical Research and Opinion. https://doi.org/10.1185/ 030079903125003053.
- Schramm, B., Ehlken, B., Smala, A., Quednau, K., Berger, K., & Nowak, D. (2003). Cost of illness of atopic asthma and seasonal allergic rhinitis in Germany: 1-yr retrospective study. European Respiratory Journal. https://doi.org/10. 1183/09031936.03.00019502.
- Simpson, E. L., Bieber, T., Eckert, L., Wu, R., Ardeleanu, M., Graham, N. M. H., et al. (2016). Patient burden of moderate to severe atopic dermatitis (AD): Insights from a phase 2b clinical trial of dupilumab in adults. Journal of the American Academy of Dermatology. https://doi.org/10.1016/j. jaad.2015.10.043.
- Tan, R., Cvetkovski, B., Kritikos, V., Price, D., Yan, K., Smith, P., et al. (2017). Identifying the hidden burden of allergic rhinitis (AR) in community pharmacy: A global phenomenon. Asthma Research and Practice. https://doi.org/ 10.1186/s40733-017-0036-z.
- Tanner, L. A., Reilley, M., Meltzer, E. O., Bradford, J., & Mason, J. (1999). Effect of fexofenadine HCI on quality of life and work, classroom, and daily activity impairment in patients with seasonal allergic rhinitis. The American Journal of Managed Care, 4(5), 235-247.
- Traidl-Hoffmann, C. (2017). Allergie eine Umwelterkrankung! Bundesgesundheitsblatt, Gesundheitsforschung, Gesundheitsschutz. https://doi.org/10.1007/ s00103-017-2547-4.
- Trikojat, K., Buske-Kirschbaum, A., Plessow, F., Schmitt, J., & Fischer, R. (2017). Memory and multitasking performance during acute allergic inflammation in seasonal allergic

rhinitis. Clinical and Experimental Allergy: Journal of the British Society for Allergy and Clinical Immunology. https://doi.org/10.1111/cea.12893.

Valls-Mateus, M., Marino-Sanchez, F., Ruiz-Echevarría, K., Cardenas-Escalante, P., Jiménez-Feijoo, R., Blasco-Lozano, J., et al. (2017). Nasal obstructive disorders impair health-related quality of life in adolescents with persistent allergic rhinitis: A real-life study. Pediatric Allergy and Immunology: Official Publication of the European Society of Pediatric Allergy and Immunology. https://doi.org/10. 1111/pai.12724.

Vandenplas, O., Vinnikov, D., Blanc, P. D., Agache, I., Bachert, C., Bewick, M., et al. (2018). Impact of rhinitis on work productivity: A systematic review. *The Journal of Allergy* and Clinical Immunology: In Practice. https://doi.org/10. 1016/j.jaip.2017.09.002. Vuurman, E. F. P. M., Vuurman, L. L., Lutgens, I., & Kremer, B. (2014). Allergic rhinitis is a risk factor for traffic safety. *Allergy*. https://doi.org/10.1111/all.12418. 1023

1024

1025

1026

1027

1028 1029

1030

1031

1032

1033

1034

1035

1036

Weberschock, T., Schaefer, I., Heigel, H., Valesky, E., Augustin, M., & Schmitt, J. (2014). Use of specific immunotherapy—A survey of 15 164 employed persons in Germany. Journal der Deutschen Dermatologischen Gesellschaft = Journal of the German Society of Dermatology: JDDG. https://doi.org/10.1111/ddg.12298.

Zuberbier, T., Lötvall, J., Simoens, S., Subramanian, S. V., & Church, M. K. (2014). Economic burden of inadequate management of allergic diseases in the European Union: A GA(2) LEN review. *Allergy*. https://doi.org/10.1111/all.





Journal: **10453**Article: **9563**

Author Query Form

Please ensure you fill out your response to the queries raised below and return this form along with your corrections

Dear Author

During the process of typesetting your article, the following queries have arisen. Please check your typeset proof carefully against the queries listed below and mark the necessary changes either directly on the proof/online grid or in the 'Author's response' area provided below

Query	Details Required	Author's Response
AQ1	Kindly check and confirm whether the corresponding author is correctly identified and amend if necessary.	
AQ2	Please confirm the section headings are correctly identified.	
AQ3	Kindly note that the heading "Human and animal rights statement" is inserted. Amend if necessary.	